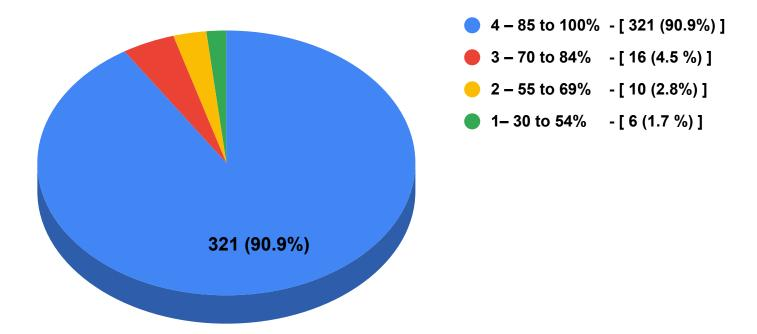
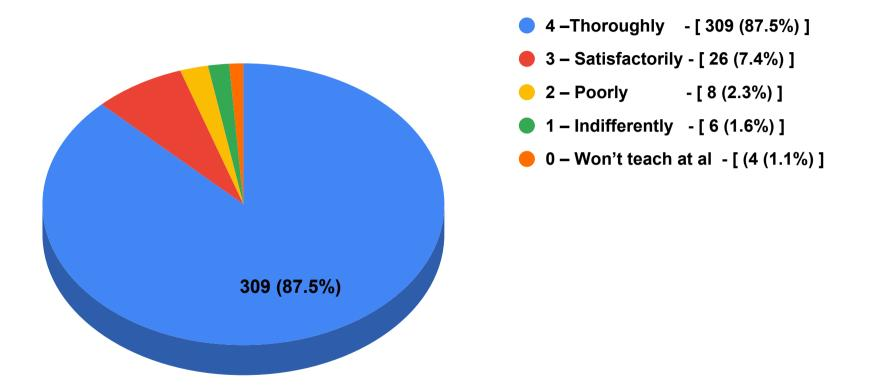
Que 1. How much of the syllabus was covered in the class?



Year 2018-2019

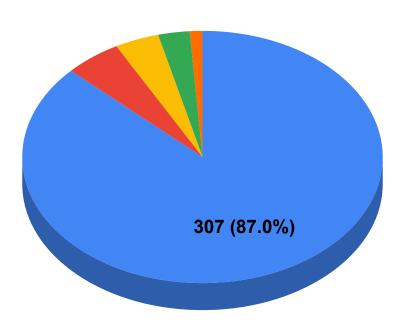
Que 2. How well did the teachers prepare for the classes?



**Total Count: 353 Students** 

Year 2018-2019

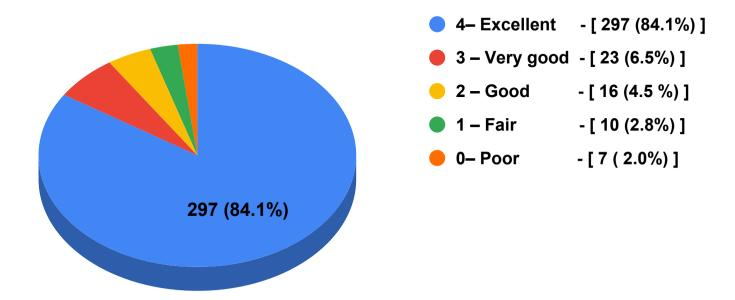
## Que 3. How well were the teachers able to communicate?



- 4 Always effective [ 307 (87.0%) ]
- 3 Sometimes effective [ 18 (5.1 %) ]
- 2 Just satisfactorily [ 14 (4.0 %) ]
- 1– Generally ineffective [ 10 (2.8%) ]
- 0– Very poor communication [ 4 (1.1%) ]

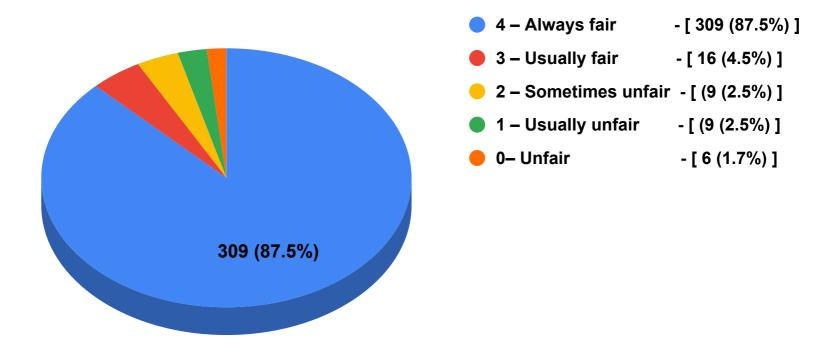
Year 2018-2019

Que 4. The teacher's approach to teaching can best be described as



Year 2018-2019

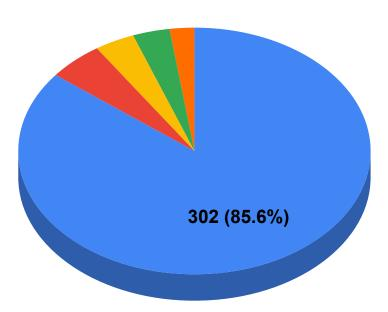
Que 5. Fairness of the internal evaluation process by the teachers.



Year 2018-2019

**Total Count: 353** 

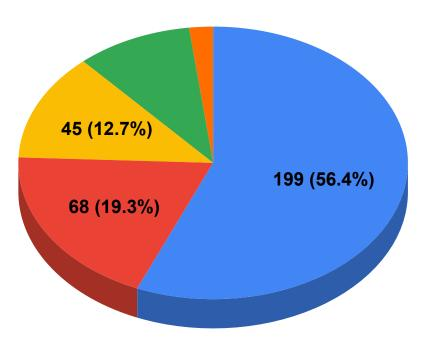
## Que 6. Was your performance in assignments discussed with you?



- 4 Every time [ 302 (85.6%) ]
- 3 Usually [ 18 (5.1%) ]
- 2 Occasionally/Sometimes [ 12 (3.4%) ]
- ▶ 1 Rarely [ 12 (3.4%) ]
- 🛑 0– Never 🛛 [ (8 (2.3%) ]

Year 2018-2019

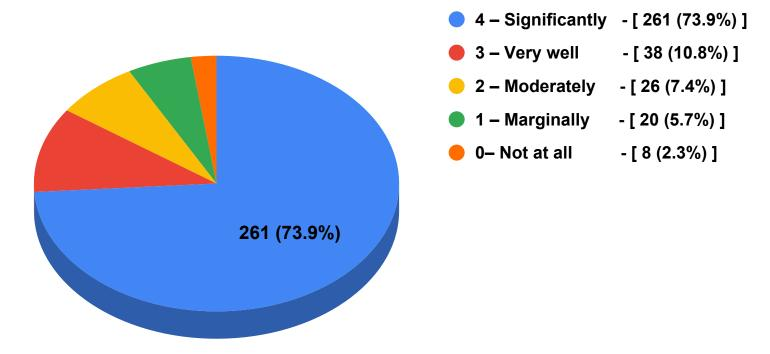
Que 7. The institute takes active interest in promoting internship, student exchange, field visit opportunities for students



4 - Regularly - [199 (56.4%)]
3 - Often - [68 (19.3%)]
2 - Sometimes - [45 (12.7%)]
1 - Rarely - [34 (9.6%)]
0 - Neve - [7 (2.0%)]

Year 2018-2019

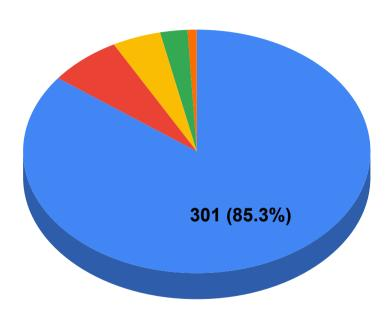
Que 8. The teaching and mentoring process in your institution facilitates you in cognitive, social and emotional growth



**Total Count: 353 Students** 

Year 2018-2019

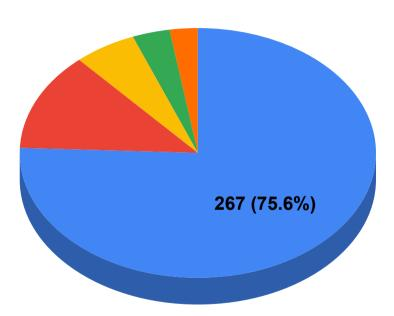
Que 9. Teachers inform you about your expected competencies, course outcomes and programme outcomes.



- 🔵 4 Every time 🛛 [ 301 (85.3%) ]
- 3 Usually [ 24 (6.8%) ]
- 9 2– Occasionally/Sometimes [ 2 (16 (4.5%) ]
- ▶ 1 Rarely [ 9 (2.5%) ]
- 🛑 0– Never 🛛 [ 3 (0.8%) ]

Year 2018-2019

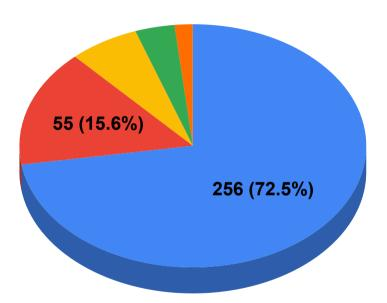
Que 10. The institution provides multiple opportunities to learn and grow



- 4 Strongly agree [ 267 (75.6%) ]
- **3** Agree [ 45 (12.7%) ]
- 2 Neutral [ 20 (5.7%) ]
- 1 Disagree [ 12 (3.4%) ]
- 0– Strongly disagree [ 9 (2.5%) ]

Year 2018-2019

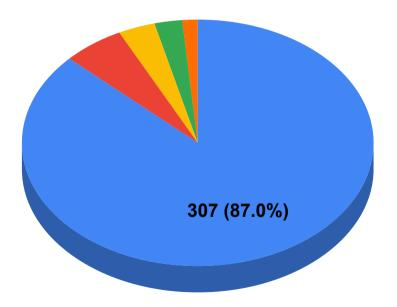
Que 11. Your mentor does a necessary follow-up with an assigned task to you



- 4 Every time [ 256 (72.5%) ]
- **3** Usually [ (55 (15.6%) ]
- 2 Occasionally/Sometimes [ 23 (6.5%) ]
- 1 Rarely [ 13 (3.7%) ]
- 0 I don't have a mentor [ 6 (1.7%) ]

Year 2018-2019

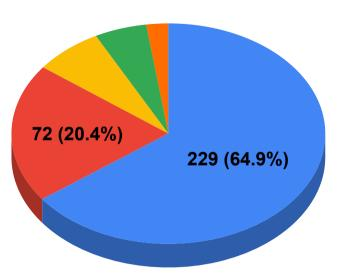
## Que 12. The teachers illustrate the concepts through examples and applications



- 4 Every time - [ 307 (87.0%) ]
- 3 Usually [ 20 (5.7%) ]
- 2 Occasionally/Sometimes [ 12 (3.4%) ]
- ▶ 1– Rarely [ 9 (2.5%) ]
- 0 Never 5 [ 1.4%) ]

Year 2018-2019

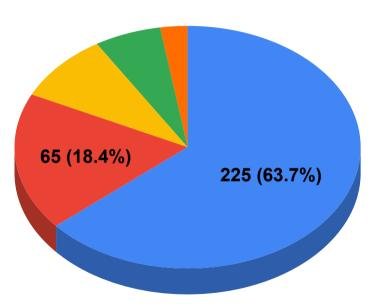
Que 13. The teachers identify your strengths and encourage you with providing right level of challenges.



- 4 Fully [ 229 (64.9%) ]
- 🛑 3 Reasonably [ 72 (20.4%) ]
  - 2 Partially [ 25 (7.1%) ]
- 1 Slightly
- [ 19 (5.4%) ]
- 0– Unable to
- -[8(2.3%)]

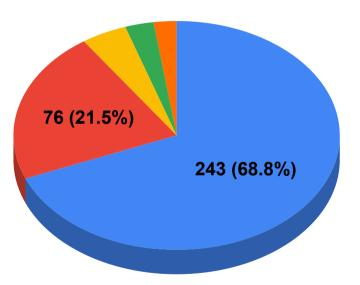
Year 2018-2019

Que 14. Teachers are able to identify your weaknesses and help you to overcome them.



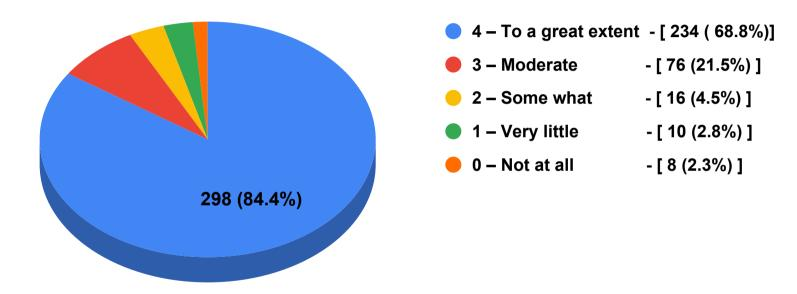
- 4 Every time [ 225 (63.7%) ]
- **9** 3 Usually [ 65 (18.4%) ]
- 2 Occasionally/Sometimes [ 32 (9.1%) ]
- 1 Rarely [ 22 (6.2%) ]
- 🛑 0 Never 🛛 [ 9 (2.5%) ]

Que 15. The institution makes effort to engage students in the monitoring, review and continuous quality improvement of the teaching learning process.



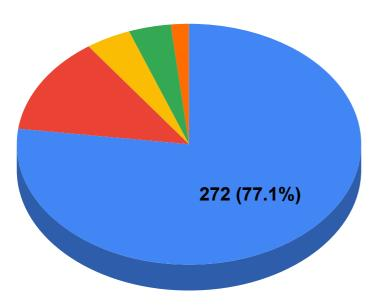
- 4 Strongly agree [ 243 (68.8%) ]
  - 3 Agree [ (76 (21.5%) ]
  - 2 Neutral [ 16 (4.5%0) ]
- ▶ 0 Strongly disagree [ 8 (2.3%) ]

Que 16. The institute/ teachers use student centric methods, such as experiential learning, participative learning and problem solving methodologies for enhancing learning experiences.



Year 2018-2019

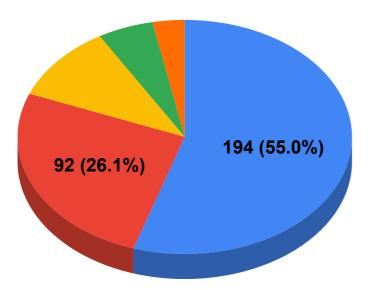
## Que 17. Teachers encourage you to participate in extra curricular activities.



- 4 Strongly agree [ (272 (77.1%) ]
- **3 Agree** [ 46 (13.0%) ]
- 2 Neutral [ 15 (4.2%) ]
- 🛑 0 Strongly disagree [ 6 (1.7%) ]

Year 2018-2019


Que 18. Efforts are made by the institute/ teachers to inculcate soft skills, life skills and employability skills to make you ready for the world of work



- 4 To a great extent [194 (55.0%)]
   3 Moderate [92 (26.1%)]
   2 Some what [37 (10.5%)]
  - 1 Very little [ 19 (5.4%) ]
  - ▶ 0 Not at all [ (11 (3.1%) ]

Year 2018-2019

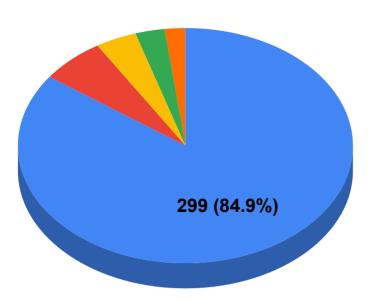
Que 18. Efforts are made by the institute/ teachers to inculcate soft skills, life skills and employability skills to make you ready for the world of work



- 4 To a great extent [194 (55.0%)]
   3 Moderate [92 (26.1%)]
   2 Some what [37 (10.5%)]
  - 1 Very little [ 19 (5.4%) ]
  - ▶ 0 Not at all [ (11 (3.1%) ]

Year 2018-2019

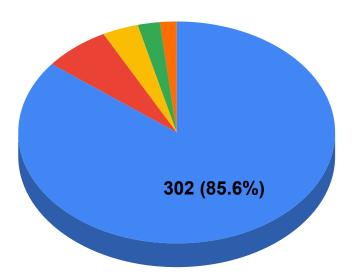
Que 19. What percentage of teachers use ICT tools such as LCD projector, Multimedia, ZOOM, Google Meet, Moodle etc. while teaching.



- 4 Above 90% [ 299 (84.9%) ]
- **3** 70 89% [ 22 (6.3%) ]
- 1 30 49% [ 10 (2.5 %) ]
  - ▶ 0 Below 29% [ 7 (2.0%) ]

Year 2018-2019

Que 20. The overall quality of teaching-learning process in your institute is very good.



- 4 –Strongly agree [ 302 (85.6%) ]
- **3** Agree [ 24 (6.8%) ]
- 2 Neutral [ 13 (3.7%) ]
- 1 Disagree [ 8 (2.3%) ]
- 🛑 0 Strongly disagree [ 6 (1.7%) ]

Year 2018-2019